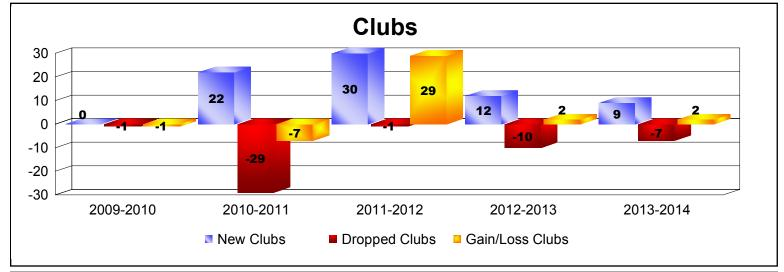
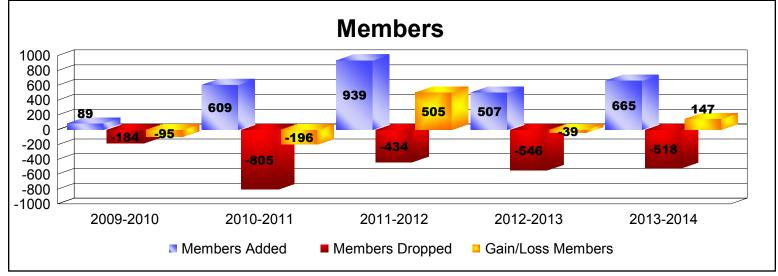
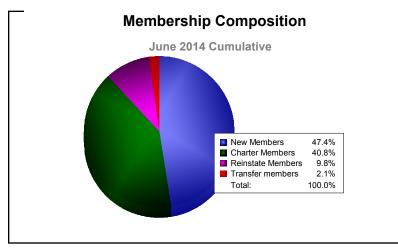
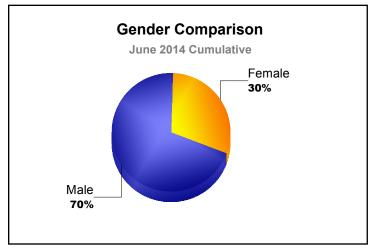
District 324A8 As of June 2014 Cumulative

Year	New Clubs	Dropped Clubs	Gain/ Loss Clubs	New Members	Charter Members	Reinstate Members	Transfer Members	Total Member Added	Total Members Dropped	Gain/ Loss Members
2009-2010	0	-1	-1	82	0	2	5	89	-184	-95
2010-2011	22	-29	-7	131	452	8	18	609	-805	-196
2011-2012	30	-1	29	268	610	40	21	939	-434	505
2012-2013	12	-10	2	194	265	35	13	507	-546	-39
2013-2014	9	-7	2	315	271	65	14	665	-518	147
Average	15	-10	5	198	320	30	14	562	-497	64









MBR0065 Page 1 of 1 9/2/2014 12:31:24PM